
BOAT SHUTTLES

- » MADE FROM CANADIAN MAPLE
- » WELL BALANCED & SMOOTH
- » CLOSED BOTTOM

- » BOBBIN SUPPORT WITH SPRING
- » 5 SIZES TO CHOOSE FROM
- » BEAUTIFULLY SHAPED



6122-0000 **SLIM** Boat Shuttle with one styrene bobbin (open bottom) 7/8" x 1 5/8" x 11" (2.4 cm x 4.3 cm x 28 cm) 3.5 oz (100 g) \$42.00

6122-1000 **SMALL** Shuttle with one 4" styrene bobbin used with table looms: 1 1/8" x 1 5/8" x 11" (3 cm x 4.3 cm x 28 cm) Net weight: 4 oz (120 g) \$42.00

REGULAR Shuttle with one 4" styrene bobbin used with 6122-3000 floor looms: 1 3/8" x 13/4" x 111/4" (3.5 cm x 4.5 cm x 28.5 cm)

> Net weight: 5 oz (145 g) \$51.00

6122-2000 LARGE Shuttle with one 6" styrene bobbin used with Kebec or other wide loom: 1 3/8" x 2" x 15" (3.5 cm

x 5 cm x 38 cm)

Net weight: 8 oz (230 g) \$59.00

6122-5000 Shuttle holding two bobbins to weave 2 threads at the

same time: 13 3/4" (34 cm) long, needs

4" (10 cm) bobbins.

Net weight: 5 oz (145 g) \$58.00



"TRADITIONAL" BOAT SHUTTLE

To commemorate the 125th Anniversary of Leclerc
Looms, we have re-introduced the
Traditional Shuttle which is reminiscent of those produced by
the company during its first
century of operation.

Designed to match the beautiful

hand-crafted shuttles made in years gone by, the graceful shape of the Traditional shuttle fits perfectly into the natural curves of the weaver's hand. Each shuttle is crafted from kiln dried Canadian maple to give you years of weaving enjoyment.

1 1/8" X 1 5/8" X 11 1/4" 4 oz.(113g) **6122-6000 \$51.00**

LECLERC END-FEED SHUTTLE

The hand end feed shuttles are:
13" long x 1¾" deep x 1 3/8"
high. They weigh 6.8 oz.(194 g)
including the pirn. A special
tension device allows the
weaver to adjust the tension
for each type of yarngiving a
perfect selvage while increasing

weaving speed. Yarn feeds through the tension device quickly and easily. The shuttle come with one new professional wood pirn 6¼" long. 6124-8000 \$157.00

Professional wood pirns 61/4" long:

6124-6000 \$39.00/12

SHUTTLE FOR FLYING SHUTTLE BEATER

Professional Shuttles for Flying Shuttle beaters are: 15" long x 1 5/8" deep x 1 3/8" high. They weigh 1lb (453g) including the pirn. A special tension device allows the weaver to adjust the tension for each type of yarn giving a perfect selvage. Yarn feeds through the tension device quickly and easily.

Our professional wood pirns are 7" long .

6124-9000 \$275.00

Professional pirns 7" long: **6124-7000 \$43.00**/12





Colored Shuttle with one 4" styrene bobbin appropriate for use with all Loom models.


Ideal for beginners and experienced weavers alike, this is a unique cost effective Shuttle that will perform. Made of high impact plastic (High Density Polythylene)

this shuttle will last a lifetime. The shape and weight are comparable to the Leclerc Traditional Shuttle. Available in 4 colors

The shuttle measures 1 1/8" X 1 5/8" X 11 1/4" and Weighs 4.7 ounces.

6122-7000 (RED) \$22.00 each 6122-7002 (YELLOW) \$22.00 each

6122-7001 (BLUE) \$22.00 each 6122-7003 (GREEN) \$22.00 each




SKI SHUTTLES: made for medium to heavy yarn or rags, this special shuttle has the yarn wrapped horizontally around it so it slides easily in the warp. We produce two different sizes of ski shuttles.

6121-6000 1 3/8" x 1½" x 17¾" (3,5 cm x 3,8 cm x 45 cm)

Net weight: 5 oz (142 g) \$45.00 each

6121-7000 1 3/8" x 2" x 27½" (3,5 cm x 5 cm x 69 cm)

Net weight: 9 oz (256 g) \$58.00



REGULAR RAG SHUTTLE: made of maple, smooth varnish finish

6120-7000 1½" x 2½" x15" (3,8 cm x 6,4 cm x 38 cm)

Net Weight: 4½ oz (128 g) \$42.00



RAG SHUTTLE WITH REMOVABLE ROD to hold one or many

bobbins. There is a hole in the edge for the thread.

6120-9000 1½ x 2½ x 15" (3,8 cm x 6,4 cm x 38 cm)

Net weight: 5½ oz (157 g) \$44.00

6120-8000 1½" x 2½" x 22" (3,8 cm x 6,4 cm x 56 cm)

Net weight: 8 oz (228 g) **\$48.00**

